

P5-301 and P5-501 Remote Airborne Particle Counters 0.1 CFM (2.83 LPM)

- Industry's highest concentration of 15,000,000 particles/Ft³ @ 10% coincidence loss
- Ideal for use in Cleanrooms, Industrial Health & Safety, and Air Quality applications
- Unparalleled and most comprehensive internal self-diagnostics of any remote particle counter
- Remote diagnostics allows for remote service investigation through the Internet
- Supports MODBUSTCP, RTU & ASCII communication over Ethernet, or (optional) RS-485/RS-232
- Internet of Things (IoT) communication standard allowing for network or cloud-based data options



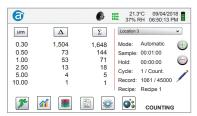
The Airy Technology Japan P5-301 and P5-501 Remote Particle Counters are the most feature-advanced remote particle counters available. Integration is easy into a building automation and cleanroom management system via Ethernet, or (optional) Wireless 802.11 b/g, RS485, or RS232. Integrated web server displays instrument screen through any browser.

The P5-301 and P5-501 remote particle counters display and report 6 user-selectable particle size channels, as well as (optional) temperature and humidity, flow and sensor status date of last calibration, serial number, laser on-time, and date of manufacture for easy maintenance and warranty management. Storing up to 45,000 time-stamped particle count and environmental data records provides data redundancy on every instrument. Airy Technology Japan counters can be monitored remotely via web browser or controlled and monitored using Instrument Management Software (IMS).

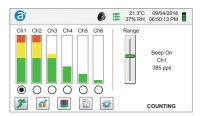
All Airy Technology Japan counters meet ISO 21501-4 and JIS B9921. The P5-301 and P5-501 ensure compliance with an on-board pulse height analyzer.

Features and Benefits

- P5-301: Measures 0.3 μm to 25 μm
- P5-501: Measures 0.5 μm to 25 μm
- 0.1 CFM (2.83 LPM) flow rate
- Long life laser diode technology
- Measures up to 6 channels of simultaneous data
- Approximates mass concentration in μg/m³
- · Large easy-to-use icon driven color touch screen display
- (Optional) temperature and relative humidity probe
- Stores up to 45,000 sample records for on-board data redundancy
- Annotation function allows user to save 32 character notations to a sample record
- Easy configuration and transferable from instrument to instrument
- Connect using Ethernet, USB or (optional) Wireless 802.11 b/g, RS485, or RS232
- Static or dynamic IP address (DHCP)
- Internal audible alarm with comprehensive alarm management
- User-selectable channel sizes
- Complies with ISO 21501-4 and JIS B9921 standards
- Easy to clean and wipe down with minimal particle traps
- Versatile mounting options
- · Seamless integration into a facility monitoring system
- · Light weight stainless steel enclosure
- 2 year warranty; extended warranties available



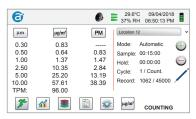
4.3" Color Touch Screen



Real-Time Meter Pinpoints Particle Sources




Configurable Environmental Sensor Display



Simultaneous Display of Multiple PM Sizes



Icon Driven Menus for Ease-of-Use



Control, & Manage from a Remote Device

Specifications

Models	P5-301	P5-501
Size Range	0.3 to 25 μm	0.5 to 25 µm
Size Channels	Factory calibrated at 0.3, 0.5, 1.0, 3.0, 5.0, 10.0 µm	Factory calibrated at 0.5, 0.7, 1.0, 3.0, 5.0, 10.0 µm
Counting Efficiency	50% @ 0.3 μm; 100% for particles >0.45 μm per IIS	50% @ 0.5 μm; 100% for particles >0.75 μm per JIS
Flow rates	0.1 CFM (2.83 LPM)	2 to
Concentration Limit	15,000,000 Particles/ft³ @ 10% coincidence loss	
Light Source	Long life laser diode	
Zero Count	<1 count / 5 minutes (<2 particles / ft³) (per ISO 21501-4 & JIS)	
Count Modes	Real-Time Meter & graph, cumulative/differential count/m³ & count/ft³, and mass concentration (PM)	
Count Alarms	I to 9,999,999 counts	
Calibration	NIST traceable	
Display	4.3" (10.9 cm) WQVGA (480x272) color touch screen	
Vacuum Requirements	External vacuum >15" (38.1 cm) of Hg	
Number of Channels	6	
Custom Size Channels	Calibration for custom size channels available	
Airflow	Internally monitored	
Audible Alarm	Adjustable built-in alarm	
Communication Modes	Ethernet and USB	
Optional Communication Modes	Wireless 802.11 b/g, RS485 or RS232	
Environmental Sensor	(Optional) temperature and relative humidity probe 32° to 122°F (0° to 50°C) ±1°F (0.5°C),	
	15-90% ±2% relative humidity	
Alarm	Alarms on counts for all particle sizes, sensor failure, environmental sensors, and flow	
Standards	ISO 21501-4 and JIS B9921	
Calibration	Recommended minimum once per year	
External Surface	Stainless steel	
Dimensions (L x W x H)	5.2" × 2.3" × 8.9" (13.3 cm × 5.8 cm × 22.6 cm) includes barb fittings	
Weight	2.6 lb (1.18 kg)	
Accessories	Quick start guide, operating manual on USB flash drive, isokinetic probe, power supply, and cable	
Optional Accessories	Printed manual, temperature relative humidity sensor, isokinetic probes, purge filter, data cable, mounting	
	bracket, and sample tubing	
Buffer Memory	45,000 sample records (rotating buffer) including particle count data and environmental data	
Sample Time	I second to 99 hours	
Power	110 to 240 VAC 50/60 Hz universal in-line power supply	
Operating Conditions	41° to 104°F (5° to 40°C) / 20% to 95% non-condensing	
Storage Conditions	32° to 122°F (0° to 50°C) / Up to 98% non-condensing	
Warranty	2 Years; extended warranties available	



